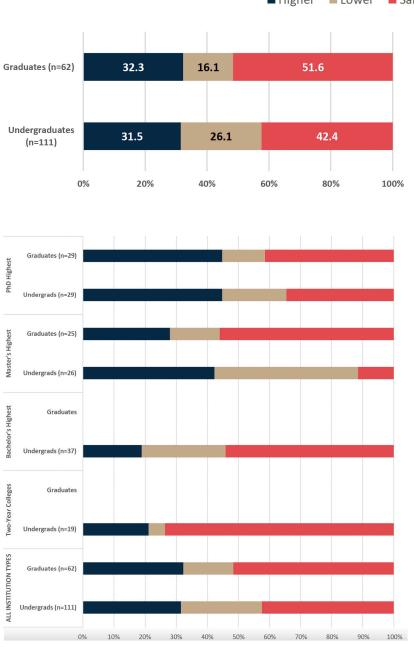
## AAG GEOGRAPHY DEPARTMENT SURVEY

## 2024 DATA INSIGHTS

## *Was the number of* **MAJORS** *within your department or program in this academic year (2023-24) higher, lower, or the same as in the previous year?*

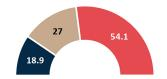


	ALL INSTITUTION TYPES		Two-Year Colleges		Bachelor's Highest		Master's Highest		PhD Highest	
	Undergrads (n=111)	Graduates (n=62)	Undergrads (n=19)	Graduates	Undergrads (n=37)	Graduates	Undergrads (n=26)	Graduates (n=25)	Undergrads (n=29)	Graduates (n=29)
Higher	31.5	32.3	21.1	0	18.9	0	42.3	28	44.8	44.8
Lower	26.1	16.1	5.3	0	27	0	46.2	16	20.7	13.8
Same	42.4	51.6	73.6	0	54.1	0	11.5	56	34.5	41.4

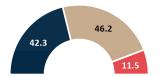


5.3 73.6

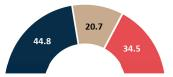




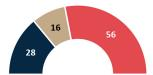
Undergraduates, Bachelor's Highest (n=37)



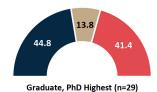
Undergraduates, Master's Highest (n=26)



Undergraduates, PhD Highest (n=29)



Graduates, Master's Highest (n=25)



Note: "Two-Year Colleges" refers to programs where Associate's is the terminal degree offered; "Bachelor's Highest" where Bachelor's is the terminal degree offered, etc.